

Equip Biblical Institute

Church Planting * Team Leadership * Pastors Institute

2100 Greenfield Drive, El Cajon, CA 92019



Bible Interpretation

Professor:

Training Center City:

Semester and Year:

Course Description

This course focuses on how to apply and teach the principles of proper Bible interpretation: the literal, grammatical, historical method is contrasted with the allegorical method of interpretation. Topics include symbols, figures of speech, types, and the relationship of interpretation to application. Students will create visual projects and applications for transformational discipleship and leadership.

Course Design

This 14-week course is designed to equip pastors, church planters, and next-generation leaders with Bible knowledge, Christian character, servant leadership, and disciple-making skills with the goal of life-change. It addresses the learning styles of adults through active discussion, charts, visuals, Internet resources, team-building, and presentations. To ensure transfer of credit, changes to this course syllabus must be approved by both Equip Biblical Institute and Southern California Seminary. Over 1,200 leaders have completed EBI courses. Suggestions for improving course design are appreciated.

Required Textbooks

- 1. *Jeremiah Study Bible*. Annotated by Dr. David Jeremiah. Worthy Publishing, 2013. CBD or 9781936034895
- Dr. Roy B. Zuck. Basic Bible Interpretation: A Practical Guide to Discovering Biblical Truth. Wheaton, IL: Victor, 2002. <u>CBD</u> or 9780781438773
- W. E. Vine. Vine's Expository Dictionary of the Old & New Testament Words. Nashville, TN: Thomas Nelson, 2003. CBD or 9780785250531
- 4. Holman Illustrated Bible Dictionary. Edited by Chad Brand. Nashville, TN: Holman Reference, 2015. CBD or 9780805499353

Additional Books for Pastors, Leaders, and Advanced Students


- Holman Treasury of Key Bible Words: 200 Greek and 200 Hebrew Words Explained. Dr. Philip Comfort and Dr. Eugene Carpenter. Nashville, TN: Holman Reference, 2003. CBD or 9780805493528
- 6. Dr. Ralph Gower. *The New Manners and Customs of Bible Times*. Chicago, IL: Moody, 2005. CBD or 9780802459657


Internet Resources


<u>4truth.net</u> * <u>bible.org</u> * <u>blueletterbible.org</u> * <u>gotquestions.org</u> * <u>helpmewithbiblestudy.org</u> * <u>jeremiahstudybible.com</u> * <u>lifeway.com</u> * www.namb.net * nextgenleader.net * wayofthemaster.com/














Professors – Click here to receive the Notes by email. The purpose of this course is to help you realize your full potential in God, so you can become the exemplary leader God intends you to be—studying the Bible inductively, viewing the world biblically, making disciples intentionally, and serving the Church faithfully in the power of the Holy Spirit.

Learning Outcomes

The student who successfully completes this course will be able to implement 2 Timothy 2:2:

- 1. Apply and teach the appropriate procedures for correctly interpreting and applying Scripture.
- 2. Apply and teach how theological and application errors develop from faulty hermeneutics.
- 3. Apply and teach how to develop an objective approach to the study of Scripture, rather than a subjective one.
- 4. Apply and teach how to defend the use of the normal (literal) method of the interpretation of Scripture.
- Apply and teach how to understand perspective and bridge the cultural gap of then and now.
- 6. Apply and teach how to bridge the grammatical and literary gaps.
- 7. Apply and teach how figures of speech, parables, and allegories are used in the Bible.
- Apply and teach how to interpret prophecy and how the Old Testament is used in the New Testament.
- 9. Contrast the results of interpreting the Scriptures literally and figuratively.
- 10. Participate in group interpretation and application of assigned Bible passages using the correct principles of interpretation.
- 11. Coach leaders to develop Christian character through our identity in Christ, gratitude for the Gospel, the spiritual disciplines, personal revival, the fruit of the Spirit, the armor of God, the mind of Christ, and the seven virtues with the goal of transformational discipleship and leadership (Romans 12:1-2)

Methods of Instruction

Instruction emphasizes active learning, problem-based learning, project-based learning, presentation-based learning, team-based learning, reflection, discussion, interactive lecture, collaboration, visuals, term papers, and exams, with the goal of long-term and real-world learning that results in life-change and leadership skills. The major pedagogical premise of this course is that students should be treated like the servant-leaders they are becoming.

Dr. Gary C. Woods has served as the Bible Department Chairman and Registrar at Southern California Seminary. Dr. Woods has taught for Liberty University, Luther Rice Seminary, San Diego Christian College, and Southern California Seminary. He has a Doctor of Education in Technology and Learning from Alliant International University, a Master of Divinity in Missions from Southwestern Baptist Theological Seminary, and a Bachelor of Science in Cross-Cultural and Pastoral Ministry from Liberty University. He has served as a pastor and church planter with the North American Mission Board, and as an elected governing board member of GUHSD with over 20,000 high school students.

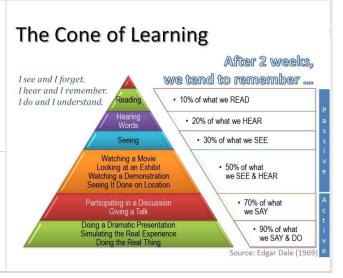


Accelerated Adult Learning Strategies

Authentic learning involves observation, interpretation, and application. The goal of balanced instruction is to address the learning strengths of adult learners, including verbal, visual, musical, logical, kinesthetic, reflective, interpersonal, natural, and spiritual. Student-centered instruction is most effective when it impacts the mind, will, and emotions.

TEAM-based Active Learning Principles

Students are encouraged to study in teams to develop application skills, leadership/relational skills, and presentations. Students are not to give answers to co-learners, but help them learn how to find the answers. **TEAM** = **Together Everyone Accomplishes More.**



Student Requirements

First, answer the **questions** in the **portfolio** before class. This will assist student-leaders in focusing on core information and developing the time-on-task study skills and writing skills essential to effective learning and long-term memory. Each student must do his or her own work.

Second, maintain the **journal** in the portfolio. (1) What is God teaching you in this session? (2) How are you going to apply these concepts to your life, family, and ministry? (3) How can your church apply these concepts to making disciples and developing leaders? This will assist student-leaders in developing reflection, application, and decision-making skills essential to spiritual growth.

Third, participate in the **discussion** of the questions and applications in the portfolio during class. Through discussion students learn from one another and sharpen one another as iron sharpens iron. This will assist student-leaders in developing the relational, speaking, and creative/critical thinking skills essential to effective teaching and servant-leadership.

Fourth, complete the **midterm exam**. This will assist student-leaders in developing long-term memory through multiple reviews of the core material.

Fifth, participate in an individual or **group work** interpreting assigned Bible passages. Discuss applications found in that passage. This will assist student-leaders in developing the critical thinking and teamwork skills essential to effective teaching and servant-leadership. Week 13

Sixth, there is no term paper in this course.

Seventh, complete the **final exam** in the portfolio. This will assist student-leaders in developing long-term memory through multiple reviews of the core material and in focusing on transformational leadership and teaching skills. Week 14

Course Objective Is Life Change

Our mission is to bring glory to God by assisting local churches to equip believers to live and minister biblically based on the inerrant Word of God. This equipping includes Bible knowledge, Christian character, and ministry skills. The objective is to take student-leaders from where they are and move them to where they need to be. Students will learn how (1) to read with their brains; (2) to remember what they have read; (3) to sharpen their thoughts through journaling; (4) to speak effectively before others; (5) to work as learning teams of leaders; and (6) to apply what they are learning to life, family, and ministry.

Accelerated Adult Learning Techniques

Adults learn in unique ways and so this course incorporates multiple learning styles. According to the **Cone of Learning**, writing, discussing, and applying concepts are the keys to accelerated adult learning. The portfolio is foundational to learning because students remember more of what they write, discuss, and apply. By applying these principles of champion learners, students will experience transformational growth. Welcome to the accelerated disciple-making process!

| Session | Date | Professor Responsibilities | | Student Responsibilities |
|---------|------|--------------------------------------------------------------------------------------------------------------------------------------------------------------------------------------------------------------------------------------------------------------------------------------------------------------------------------------------------------------------------------------------------------------------------------------------------------------------------------------------------------------------------------------------------------------------------------------------------------------------------------------------------------------------------------------------------------------------------------------------------------------------------------------------------------------------------------------------------------------------------------------------------------------------------------------------------------------------------------------------------------------------------------------------------------------------------------------------------------------------------------------------------------------------------------------------------------------------------------------------------------------|---|-----------------------------------------------------------------------------------------------------------------------------------------------------------------------------------------------------------------------------------------------------------------------------------------------------------------------------------------------------------------------------------------------------------------------------------------------------------------------------------------------------------------------------------------------------------------------------------------------------------------------------------------------------------------------------------------------------------------------------------------------------------------------------------------------------------------------------------------------------------------------------------------------------------------------------------------------------------------------------------------------------------------------------------------------------------------------------------------------------------------------|
| 1 | | The What and Why of Bible Interpretation The Chicago Statement on Biblical Inerrancy The Baptist Faith and Message Go over this syllabus and the portfolio. Preview the study guides for the exams. Discuss the appendix. Discuss portfolio questions and journal applications. Demonstrate how to get the most out of the Jeremiah Study Bible, the Holman Illustrated Bible Dictionary, and the textbooks. Ask students to share an article related to Bible Interpretation from the Holman Illustrated Bible Dictionary. Group activity: Create a visual summary or mind-map of this chapter. Review in class: YouTube videos by the authors of the textbooks. Review in class one of the resources for Bible knowledge, character development, and discipleship ministry coaching at: https://bible.org/, http://carm.org/evangelism, www.4truth.net, www.biblestudytools.com, www.blueletterbible.org/resources/ charts.cfm, www.crosswalk.com, www.gotquestions.org/, www.leestrobel.com, www.leestrobel.com, www.theopedia.com/. Assist students in improving their term papers and Christian character through coaching, feedback, and rubrics. These are crucial learning and leadership skills. Review the Transformational Discipleship Covenant. | 0 | Print 112 Bible Interpretation portfolio and notes. Pay the honorarium to the director. Skim the textbooks and be prepared to discuss how these books are unique as learning tools. Study Basic Bible Interpretation chapter 1. Skim Clothing and Dwellings pages 10-39 in Manners and Customs by Gower. Explore the resources in the Topical Index of the Jeremiah Study Bible or at www.jeremiahstudybible.com. Explore the Internet resources on this topic at www.4truth.net, https://bible.org/, www.blueletterbible.org/study/, www.gotquestions.org/, and www.theopedia.com/. Explore the resources at http://larryosbornelive.com/; www.leestrobel.com;; http://thrivingsmallgroups.com/. Read the Chicago Statement on Biblical Inerrancy at www.namb.net/site/pp.asp?c=9qKILU OzEpH&b=238325. Type the answers to the portfolio questions and journal applications in preparation for the discussion and group activity. Read the Baptist Faith and Message in Resources at www.sbc.net. Disciple-making: share what you are learning with young leaders and apprentice disciples and invite them to class. |
| 2 | | Bible Interpretation—Then and Now Whose View Is Valid? Welcome guests and encourage students to share what they have learned so far. Discuss portfolio questions, applications, and resolutions. | | Study Basic Bible Interpretation chapters 2-3. Skim Domestic Activities and Food on pages 40-53 in Manners and Customs. Explore and be prepared to share the resources at |

| Session | Date | Professor Responsibilities | Student Responsibilities |
|---------|------|-----------------------------------------------------------------------------------------------------------------------------------------------------------------------------------------------------------------------------------------------------------------------------------------------------------------------------------------------------------------|----------------------------------------------------------------------------------------------------------------------------------------------------------------------------------------------------------------------------------------------------------------------------------------------------------------------------------------------------------------------------------------------------------------------------------------------------------------------------------------------------------------------------------------------------------------------------------------------------------------------------------------------------------------------------------------------------------------------------------------------------------------------------------------------|
| | | Coach students on how to improve their Bible interpretation, application, teaching, and preaching skills in class. Group activity: Create a visual summary or mind-map of one of these chapters. Discuss with students the implications, responsibilities, and applications of rightly interpreting the Word of Truth (2 Timothy 2:15; 3:14-17). | www.blueletterbible.org/study/. Type the answers to the portfolio. Work on the term paper. Review the study guide. Community service: as a royal priest and as an ambassador of Christ, update your "Reach List" of every person you know who needs Christ or is unchurched so that you can pray for them by name and encourage them. Disciple-making: share what you are learning with young leaders and apprentice disciples and invite them to class. Go on an evangelistic visit with your pastor, deacon, church leader, Sunday school worker, or friend during this course. Reflect on the implications, responsibilities, and applications of your identity in Christ as a minister of the Gospel. |
| 3 | | Bridging the Cultural Gap Discuss portfolio questions, applications, and resolutions. Coach students on how to improve their Bible interpretation, application, teaching, and preaching skills in class. Group activity: Create a visual summary or mind-map of this chapter. Interpret and apply the cultural head covering in 1 Corinthians 11:1-16 in Index. | Study Basic Bible Interpretation chapter 4. Interpret and apply the cultural head covering in 1 Corinthians 11:1-16. Skim The Family and Education on pages 54-81 in Manners and Customs. Explore and be prepared to share the resources at www.blueletterbible.org/study/ Type the answers to the portfolio. Review the study guide. Pray for the people on your list. Disciple-making: share what you are learning with young leaders and apprentice disciples. |
| 4 | | Bridging the Grammatical Gap Discuss portfolio questions, applications, and resolutions. Coach students on how to improve their Bible interpretation, application, teaching, and preaching skills in class. Group activity: Create a visual summary or mind-map of this | Study Basic Bible Interpretation chapter 5. Interpret and apply the cultural practice of anointing with oil in James 5:14-15. Skim Agriculture and Collecting Food on pages 82-122 in Manners and Customs. Explore and be prepared to share the |

| Session | Date | Professor Responsibilities | Student Responsibilities |
|---------|------|------------------------------------------------------------------------------------------------------------------------------------------------------------------------------------------------------------------------------------------------------------------------------------------------------------------------------------------------------------------------|---------------------------------------------------------------------------------------------------------------------------------------------------------------------------------------------------------------------------------------------------------------------------------------------------------------------------------------------------------------------------------------------------------------------------------------------------------------------------------------------------------------------------------------------------------------------------------------------------|
| | | chapter. Interpret and apply the cultural practice of anointing with oil in James 5:14-15. | resources at www.blueletterbible.org/study/. Type the answers to the portfolio. Review the study guide. Pray for the people on your list. Disciple-making: share what you are learning with young leaders and apprentice disciples. |
| 5 | | Bridging the Literary Gap Figures of Speech Discuss portfolio questions, applications, and resolutions. Coach students on how to improve their Bible interpretation, application, teaching, and preaching skills in class. Group activity: Create a visual summary or mind-map of one of these chapters. Interpret and apply the figures of speech in Matthew 5:13-16. | Study Basic Bible Interpretation chapters 6-7. Interpret and apply the figures of speech in Matthew 5:13-16. Skim Shepherding on pages 123-134 in Manners and Customs. Explore and be prepared to share the resources at www.blueletterbible.org/study/. Type the answers to the portfolio. Review the study guide. Community service: as a priest, ask permission to pray a blessing over someone on your list. Disciple-making: share what you are learning with young leaders and apprentice disciples |
| 6 | | Types and Symbols Discuss portfolio questions, applications, and resolutions. Coach students on how to improve their Bible interpretation, application, teaching, and preaching skills in class. Group activity: Create a visual summary or mind-map of this chapter. Interpret and apply the type of Christ in 1 Corinthians 5:7. Review for the midterm exam. | Study Basic Bible Interpretation chapter 8. Interpret and apply the type of Christ in Corinthians 5:7. Skim Craftsmen and Traders on pages 135-167 in Manners and Customs. Explore and be prepared to share the resources at www.blueletterbible.org/study/. Type the answers to the portfolio. Review the study guide. Community service: as a priest, ask permission to pray a blessing over someone on your list. Disciple-making: share what you are learning with young leaders and apprentice disciples. |
| 7 | | Midterm Exam Give the midterm exam. Preview the second half of the course. | Review the study guide in the notes to prepare for the midterm exam. Four hours of study are recommended. |

| Session | Date | Professor Responsibilities | Student Responsibilities |
|---------|------|-----------------------------------------------------------------------------------------------------------------------------------------------------------------------------------------------------------------------------------------------------------------------------------------------------------------------------------------------------------------------------------------------------|-------------------------------------------------------------------------------------------------------------------------------------------------------------------------------------------------------------------------------------------------------------------------------------------------------------------------------------------------------------------------------------------------------------------------------------------------------------------------------------------------------------------------------------------------------------------------------------------------------|
| | | Coach students on how to improve their term papers. Make corrections to the term paper in class. Discuss who would benefit from the EBI leadership training program. Order textbooks for next semester. Request next semester portfolios and notes by email. | Work on the term paper. Community service: As a disciple-maker update your list of next-generation leaders you can pray for, share with, and encourage or disciple. Disciple-making: as a believer-priest get involved in the small group and/or Sunday school ministry of your church. Pay for textbooks for the next courses. |
| 8 | | Parables and Allegories Welcome guests and encourage students to share what they have learned. Discuss portfolio questions, applications, and resolutions. Coach students on how to improve their Bible interpretation, application, teaching, and preaching skills in class. Group activity: Create a visual summary or mind-map of this chapter. Interpret and apply the parable in Luke 15:1-32. | Study Basic Bible Interpretation chapter 9. Interpret and apply the parable in Luke 15:1-32. Skim Towns and Travel on pages 170-215 in Manners and Customs. Explore and be prepared to share the resources at www.biblestudytools.net/. Type the answers to the portfolio. Review the study guide. Community service: as a priest, ask permission to pray a blessing over someone on your list. Disciple-making: share what you are learning with young leaders and apprentice disciples and invite them to class. |
| 9 | | Interpreting Prophecy Discuss portfolio questions, applications, and resolutions. Coach students on how to improve their Bible interpretation, application, teaching, and preaching skills in class. Group activity: Create a visual summary or mind-map of this chapter. Interpret and apply the prophecy in Joel 2:18-32. | Study Basic Bible Interpretation chapter 10. Interpret and apply the prophecy in Joel 2:18-32. Skim Hospitality and Political Groupings on pages 216-239 in Manners and Customs. Explore and be prepared to share the resources at www.biblestudytools.net/. Type the answers to the portfolio. Review the study guide. Community service: as Christ's ambassador let your light shine by doing acts of kindness for people on your list. Share what you are learning with young leaders and apprentice |

| Session | Date | Professor Responsibilities | Student Responsibilities |
|---------|------|----------------------------------------------------------------------------------------------------------------------------------------------------------------------------------------------------------------------------------------------------------------------------------------------------------------------------------------------|----------------------------------------------------------------------------------------------------------------------------------------------------------------------------------------------------------------------------------------------------------------------------------------------------------------------------------------------------------------------------------------------------------------------------------------------------------------------------------------------------------------------------------------------------------------------------------------------------------------------------------|
| | | | disciples. |
| 10 | | Use of the OT in the New Testament Discuss portfolio questions, applications, and resolutions. Coach students on how to improve their Bible interpretation, application, teaching, and preaching skills in class. Group activity: Create a visual summary or mind-map of this chapter. In small groups do a Greek word study on "Happy." | Study Basic Bible Interpretation chapter 11. Skim Government and Warfare on pages 240-273 in Manners and Customs. Explore and be prepared to share the resources at www.gotquestions.org. Type the answers to the portfolio. Review the study guide. Community service: let your light shine by doing acts of kindness for people on your list. Disciple-making: share what you are learning with young leaders and apprentice disciples. |
| 11 | | Applying God's Word Today Discuss portfolio questions, applications, and resolutions. Coach students on how to improve their Bible interpretation, application, teaching, and preaching skills in class. Group activity: Create a visual summary or mind-map of this chapter. Interpret and apply how Romans 4:1-5 and James 2:14-26 relate. | Study Basic Bible Interpretation chapter 12. Interpret and apply how Romans 4:1-5 and James 2:14-26 relate. Skim Leisure and Religion on pages 274-335 in Manners and Customs. Explore and be prepared to share the resources at http://leestrobel.com/. Type the answers to the portfolio. Review the study guide. Community service: let your light shine by doing acts of kindness for people on your list. Disciple-making: share what you are learning with young leaders and apprentice disciples. |
| 12 | | Classroom Hebrew Word Studies and Presentations Group activity: In class work on one of the Hebrew word studies. Create a visual summary or mind-map of one of these Hebrew words. | Prepare for Hebrew word studies on any four of the following: Angel, Believe, Dedication, Fear, Happy, Joy, Lord, Love, Patience, Peace, Sacrifice, and Stone. Type the answers to the portfolio. Review the study guide. Community service: invite someone on your list to come with you to small group or church. Disciple-making: share what you are learning with young leaders and apprentice disciples |
| 13 | | Classroom Greek Word Studies and | □ Prepare for Greek word studies on |

| Session | Date | Professor Responsibilities | | Student Responsibilities |
|---------|------|-------------------------------------------------------------------------------------------------------------------------------------------------------------------------------------------------------------------------------------------------------------------------------------------------------------------------------------------------------------------------------------------------------------------------------------|-------|-----------------------------------------------------------------------------------------------------------------------------------------------------------------------------------------------------------------------------------------------------------------------------------------------------------------------------------------------------------------------------------------------------------------------------------------------------------------------------------------------------------------------------------------|
| | | Presentations Welcome guests and disciples. Livestream student presentations on the church Facebook page. Post cell phone videos of student presentations on the church and association webpages to increase their impact. Group activity: In class work on one of the Greek word studies. Create a visual summary or mind-map of one of these Greek words. Review for final exam. | 0 | any four of the following: Adoption, Comforter, Confess, Faith, Foreknowledge. Forgive, Grace, I AM, Love, Mercy, Power, or Redemption. Review the study guide. Community service: invite someone on your list to come with you to small group or church. Disciple-making: invite your friends and apprentice disciples to watch student presentations. |
| 14 | | Final Exam and Course Evaluation Give final exam. Collect portfolio for review. Collect revised term paper for review. Students will debrief by sharing how they are using and sharing what they have learned. Discuss how to recruit students who would benefit from the EBI leadership training program. Distribute the textbooks, syllabi, portfolios, notes, and promotional materials for the next course. Time of fellowship. | 0 0 0 | Review the study guide for the final exam. Complete the portfolio. Revise the term paper. Community service: as a disciple-maker share and/or email your revised term paper to pastors, deacons, small-group leaders, apprentice disciples, and friends to multiply your ministry in obedience to 2 Timothy 2:2-3. Discipleship is about teaching others about what you are learning. Pass on the baton of discipleship by sharing what you are learning each week. To be a disciple you need to make disciples (Matthew 28:18-20). |

EBI holds to the *Baptist Faith and Message*. The inclusion of articles, books, or external links in this course does not imply that the opinions expressed represent the official position of EBI.

Holman Bibliography

Apologetics Study Bible. Annotated by Ted Cabal, Chuck Colson, and Norm Geisler. Nashville, TN: Holman Bible, 2007. 9781586400248

HCSB Study Bible. Annotated. Nashville, TN: Holman Bible.

Holman Book of Biblical Charts, Maps, and Reconstructions. Edited by Marsha A. Ellis Smith. Nashville, TN: Holman Reference, 1993. 9781558193598

Holman Concise Bible Commentary. Edited by David S. Dockery. Nashville, TN: Holman Reference, 2011. 9780805495461

Holman Guide to Interpreting the Bible. Edited by David S. Dockery and George Guthrie. Nashville, TN: Holman Reference, 2004. 9780805428582

Holman Illustrated Bible Dictionary. Edited by Charles W. Draper and Chad Brand. Nashville, TN: Broadman & Holman, 2003. 9780805428360

Holman QuickSource Bible Atlas. Edited by Holman. Nashville, TN: Holman Reference, 2011. 9780805495645

Holman QuickSource Guide to Christian Apologetics. Edited by Doug Powell. Nashville, TN: Holman

Reference, 2006. 9780805494600

Holman QuickSource Guide to Understanding Creation. Edited by Mark Whorton and Hill Roberts. Nashville, TN: Holman Reference, 2008. 9780805494860

Holman Treasury of Key Bible Words: 200 Greek and 200 Hebrew Words Defined and Explained.
Edited by Dr. Eugene Carpenter and Dr. Philip Comfort. Nashville, TN: Holman Reference, 2000. 9780805493528

Course Bibliography

Berkhof, Louis. Principles of Biblical Interpretation. Grand Rapids, MI: Baker, 1950.

Brega, James. How to Study the Bible. Portland, OR: Multnomah, 1982. 0930014723

Dockery, David S. and George Guthrie. *The Holman Guide to Interpreting the Bible.* Nashville, TN: Broadman & Holman, 2004. 0805428585

Dyck, Elmer, Gordon D. Fee, J. I. Packer, Craig M. Gay, Loren Wilkinson, James Houston, and Eugene Peterson. *The Act of Bible Reading*. Downers Grove, IL: InterVarsity. 0830816232

Henrichsen, Walter. A Layman's Guide to Interpreting the Bible. Grand Rapids, MI: Zondervan, 1985.

Hendricks, Howard, and William Hendricks. Living by the Book, 2nd ed. Chicago: Moody, 2007.

Hendricks, Howard, and William Hendricks. *Living by the Book Workbook: The Art and Science of Reading the Bible*. Chicago: Moody, 2007. 0802495389

McQuilkin, J. Robertson. Understanding and Applying the Bible. Chicago: Moody Press, 1983.

Mickelsen, A. Berkeley. Interpreting the Bible. Grand Rapids, MI: Wm. B. Eerdmans, 1963.

Radmacher, Earl D, and Robert D. Preus, eds. *Hermeneutics, Inerrancy, and the Bible*. Grand Rapids, MI: Academie, 1984, 0310370817

Ramm, Bernard. Protestant Biblical Interpretation, 3rd ed. Grand Rapids, MI: Baker, 1979.

Ryken, Leland. How to Read the Bible as Literature. Grand Rapids, MI: Zondervan, 1984. 0310390214

Schultz, Samuel, and Morris Inch, eds. Interpreting the Word of God. Chicago: Moody, 1976.

Trench, Richard C. Notes on the Parables of Our Lord. Grand Rapids, MI: Baker, 1948.

Trench, Robert C. Synonyms of the New Testament. Grand Rapids, MI: Wm. B. Eerdmans, 1950.

Virkler, Henry A. Hermeneutics: Principles and Processes of Biblical Interpretation. Grand Rapids, MI: Baker, 1981.

Warren, Rick. Rick Warren's Bible Study Methods: Twelve Ways You Can Unlock God's Word. Grand Rapids. MI: Zondervan. 2006. 0310273005

Zuck, Roy B. Basic Bible Interpretation: A Practical Guide to Discovering Biblical Truth. Wheaton, IL: Victor, 1991.

Transfer of Credits to Southern California Seminary

Attendance Policy

Attending class on time is important to receive the most out of the course. Entering class late disrupts the learning process of all students. Students are permitted three absences for a 14-week semester course. For the semester (28 classroom hours plus 68 homework hours) courses, more than 10 minutes late is a *tardy;* more than 20 minutes late is an *absence*. Two tardies count as one absence. College credit cannot be transferred to Southern California Seminary when a student misses four or more class sessions. A grade of AU (Audit) will be recorded when a student is auditing the course, misses four sessions, does not complete coursework on time, or earns less than 700 points.

Class Time and Homework Policy

To transfer credits to Southern California Seminary, each 2-unit course must include at least 28 hours of class time discussion and 68 hours of portfolio homework during the 14-week semester. Courses with less than 28 hours of class time do not meet EBI requirements. Since "time plus focus equals learning," increased classroom time and active learning result in increased learning—and learning is the key to leadership and service. Courses start the first week of January, May, and September. For maximum learning, it is recommended that working students take 2 courses per semester or 6 courses per year. Students who plan to transfer must keep copies of portfolios and term papers.

Late Work Policy

Completing work on time is an important habit for leaders to develop. Homework should be completed weekly before the class discussion and application. The grade for work that is between 1 and 7 days late is lowered by 20%. Work that is over 7 days late will not be accepted. Professors are to send to the EBI offices the grade sheet within 15 days of the end of each course so that transcripts can be updated each semester.

Portfolio and Term Paper Policy for Transferring Students

To graduate or transfer credits from Equip Biblical Institute to Southern California Seminary, students must submit their portfolio and term papers at the end of each course to the Registrar for formative assessment. Upon successful completion of the Associate of Biblical Studies, students may transfer **60 units** into the Bachelor of Arts in Biblical Studies degree. If the portfolio or term papers are missing, the credits may not be transferable. Portfolios must be completed individually—not as couples.

Answers to portfolio questions are individual and subjective, so each student must do his or her own portfolio and term paper. As part of the EBI-SCS Articulation Agreement and to facilitate transfer of degrees to other schools, professors must submit the portfolios and term papers of transferring students to the EBI Registrar at gwoods@socalsem.edu at the end of each course. The goal is to assist students in being successful in their studies and in their ministries.

Grade Scale

| Grade | | Percent | Points |
|----------|--------|-----------|-----------|
| Α | = | 95-100% | 950-1,000 |
| A- | = | 90-94% | 900-949 |
| B+ | = | 87-89% | 870-899 |
| В | = | 84-86% | 840-869 |
| B- | = | 80-83% | 800-839 |
| C+ | = | 77-79% | 770-799 |
| С | = | 74-76% | 740-769 |
| C- | = | 70-73% | 700-739 |
| AU | = | Below 70% | 0-699 |
| nt Evalu | uation | <u> </u> | |

| Portfolio/Group Activities | 500 |
|-----------------------------------------|-------|
| Midterm Exam | 100 |
| Classroom Word Studies (30 points each) | 300 |
| Final Exam10% | 100 |
| Total | 1,000 |

| Session 1 | Session 2 | Session 3 | Session 4 | Session 5 | Session 6 | Midterm 7 | Session 8 | Session 9 | Session 10 | Session 11 | Group Work 12 | Group Work 13 | Final Exam 14 | Points | Grade |
|--------------|--------------|--------------|--------------|--------------|--------------|--------------|--------------|--------------|---------------|---------------|---------------------|---------------------|---------------------|--------|-------|
| 50 | 50 | 50 | 50 | 50 | 50 | 100 | 50 | 50 | 50 | 50 | 150 | 150 | 100 | 1,000 | ABC |
| | | | | | | | | | | | | | | | |
| | | | | | | | | | | | | | | | |

| | Course Grading Rubric | |
|-------|----------------------------------------------------------------------------------------------------------------------------------------------------------------------|---|
| Grade | Requirements | ✓ |
| Α | Exams, portfolio, presentation, and the 12- to 15-page term paper with zero errors. | |
| A- | Exams, portfolio, presentation, and the 10- to 11-page term paper with less than 2 errors. | |
| B+ | Exams, portfolio, presentation, and the 9-page term paper with less than 4 errors. | |
| В | Exams, portfolio, presentation, and the 8page term paper with less than 6 errors. | |
| B- | Exams, portfolio, presentation, and the 7-page term paper with less than 8 errors. | |
| C+ | Exams, portfolio, presentation, and 6-page essay are completed with less than 10 errors. | |
| С | Exams, portfolio, presentation, and 5-page essay are completed but need corrections. | |
| C- | Exams, portfolio, presentation, and 4-page essay and/or tutoring or peer coaching. | |
| AU | Student audited the course for personal spiritual enrichment or earned less than 700 points or missed more than 3 sessions. (audit) EBI has levels for all students. | |

Writing clarifies one's thoughts and is a key skill for an effective leader. Initially students may have difficulties in developing writing skills, but they will improve and gain confidence with each course they complete. It is important that professors help students improve their writing skills to maximize their thinking and leadership skills. Students should use the term paper rubric, sample term paper, and typeover template to write their term papers. Since students have different abilities, goals, responsibilities, and schedules, students can choose the grade for which they are aiming. It is possible to earn a "C" by writing an essay rather than a term paper, but it is necessary to write a term paper to earn an "A" or "B".

Writing and journaling two of the most important skills that a leader can develop. As part of the academic agreement with Southern California Seminary, to earn an "A" students are required to email or mail a copy of their academic work to the EBI registrar. The first goal is to affirm students who are doing all the work. The second goal is help students do even better by analyzing the term papers and to preparing next-generation leaders for university level education and ministry by helping them improve their writing skills, thinking skills, and leadership skills.

The mission of Equip Biblical Institute is to bring glory to God by assisting local churches to equip believers of various cultures and languages to live and minister biblically based on the inerrant Word of

God. This equipping includes building biblical knowledge, Christian character, and ministry skills. The goal is to provide leadership and teaching resources, intentional leadership development, disciple-making materials, Skype courses, YouTube videos, charts, notes, and visuals to pastors and churches around the world. EBI is equipping the next generation of pastors and leaders to multiply their influence by training leaders, creating videos, and writing books.

EBI is a religious exempt school and not accredited by the U. S. Department of Education; however, EBI Associate degrees are transferable to Southern California Seminary and other schools based on the EBI-SCS articulation agreement based on <u>Carnegie</u> Units, portfolios, and term papers.

As students take each course, their brains will develop a multitude of new physical and chemical neural connections, increasing their ability to read with comprehension; make practical applications from what they are learning; and improve their communication, leadership, and writing skills.

EBI incorporates seminary success skills and transformational teaching, including <u>Adult</u> Learner Model, the Affective Neuroscience Learning Model, Bloom's Taxonomy of Learning Domaines, the <u>Carnegie Unit and Student Hour</u> Rubric, the Cognitive <u>Neuroscience</u> Learning Model, the Seven Laws of Learning Model, the Learning Styles Model, Knowles's <u>Adult</u> Learner Model, the <u>Maslow</u> Pyramid of Needs, the <u>Multiple Intelligences</u> Model, the Professional Development Rubric, the <u>Quality Matters</u> Rubric, the Seven Principles of Good Practice in Undergraduate Education Model, the Teaching to Change Lives Model, the Visual Learning Model, and the Working Memory Model.

EBI utilizes the power of <u>Formative Assessment</u> rather than summative assessment. Formative assessment promotes students' learning by providing feedback on how to study better, develop integrity and leadership skills, and write better term papers. Summative assessment gives only a final grade or evaluation of proficiency (A, B, C, D, F).

Academic research indicates that when formative assessment is provided the amount of student learning is often double that of summative assessment. Formative assessment involves briefly reviewing portfolios each week to make sure students are not getting behind and assisting all students to improve their writing skills each week based on rubrics and samples of term papers.

Effective teachers enlist stronger students to help struggling students to improve. Rubrics help students gauge the quality of their work and see what else is needed to improve their writing and leadership skills. Samples of term papers demonstrate what is expected and required for leadership and character development.

Effective teachers have students compare and peer-review one another's papers in class during specified times. Formative assessment is about providing students with feedback or tips aimed at improving their writing and critical thinking skills—not just giving them a letter grade. Feedback is most effective when it explicitly communicates to students about some specific aspects of their performance relative to specific target criteria, and when it provides information that helps students progress toward meeting that criterion.

Webliography

- 1. Alternative articles www.oneplace.com/Ministries/The_Alternative/
- 2. Apologetics 4Truth www.4truth.net
- 3. Bible Bulletin Board www.biblebb.com/
- 4. Bible History www.bible-history.com/
- 5. Bible Land Photos http://bibleplaces.com/
- 6. Bible Study Resources www.bible.org
- 7. Bible study tools www.biblestudytools.net/
- 8. Blue Letter Bible Study Tools/Charts www.blueletterbible.org/study/
- 9. Christian Apologetics & Research Ministry http://carm.org/
- 10. Christian Classics Ethereal Library "World Wide Study Bible" www.ccel.org/wwsb/
- 11. Church Starting www.churchstarting.net
- 12. Cooperative Program www.sbc.net/cp/ www.youtube.com/watch?v=lkgJaaglS7A

- 13. Crosswalk Articles www.crosswalk.com/
- 14. David Jeremiah www.davidjeremiah.org/
- 15. E-sword.net Bible study tools www.e-sword.net/
- 16. Ed Stetzer www.newchurches.com/
- 17. Focus on the Family www.focusonthefamily.org
- 18. Got Questions www.gotquestions.org/
- 19. Holy Land Photos www.holylandphotos.org/
- 20. Injoy pastoral leadership articles www.injoy.com/
- 21. Institute of Strategic Evangelism http://bgc.gospelcom.net/ise/links.html
- 22. Jeremiah Study Bible Online Content www.JeremiahStudyBible.com
- 23. Larry Osborn sticky small groups http://larryosbornelive.com/;
- 24. Leading from your Strengths www.leadingfromyourstrengths.com/
- 25. Leadership Journal Past Issues www.christianitytoday.com/le/issues/
- 26. Leadership Transformations www.leadershiptransformations.org/
- 27. Leadership U www.leaderu.com/menus/ministry.html
- 28. Leadership Wired www.injoy.com/newsletters/subscribe.asp
- 29. LifeWay.com church planting articles www.lifeway.com
- 30. Lee Strobel videos www.leestrobel.com
- 31. LifeWay Ministry Grid Training made simple www.ministrygrid.com/guest-home
- 32. Lumina Bible study tool https://lumina.bible.org/bible/Matthew+1
- 33. Malphurs Group www.malphursgroup.com
- 34. Moody Magazine articles www.moodymagazine.com
- 35. NAMB Video www.namb.net/video/
- 36. Need Him www.needhim.org/
- 37. New Churches with Ed Stetzer www.newchurches.com/
- 38. New Testament Summary www.bible.org/page.asp?page_id=2076
- 39. North American Mission Board www.namb.net
- 40. Old Testament Gateway www.otgateway.com/
- 41. Old Testament Survey www.bible.org/series.asp?series_id=76
- 42. On Mission to Share Jesus www.namb.net
- 43. One Place Articles www.oneplace.com/articles/
- 44. Online Bible links www.onlinebible.net/links.html
- 45. Pastors.com www.pastors.com/
- 46. Pastors.com ministry articles www.pastors.com/articles/
- 47. Send North America www.namb.net/Send_North_America_Video/
- 48. Send Network church planters http://sendnetwork.com/
- 49. Theopedia www.theopedia.com/
- 50. Thom Rainer http://thomrainer.com/
- 51. Thriving Small Groups http://thrivingsmallgroups.com/
- 52. Thru the Bible www.thruthebible.org/
- 53. Turning Point Articles www.turningpointradio.org/
- 54. Way of the Master www.wayofthemaster.com/